

Euroscepticism:

The Swedish perspective






Pascal Tshibanda

MSc in Sustainability



Chief Executive Officer





Regional capital of West Sweden







Pre-school and compulsory schooling



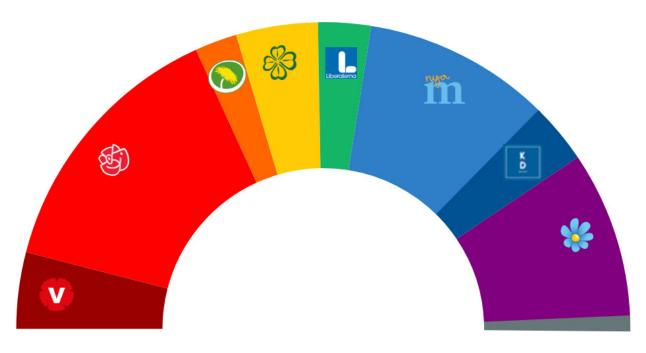






SWEDISH ELECTION 2018

Final share of votes per party in parliamentary elections*





Social Democrats: 28.3%

Green Party: 4.4%

Centre Party: 8.6%



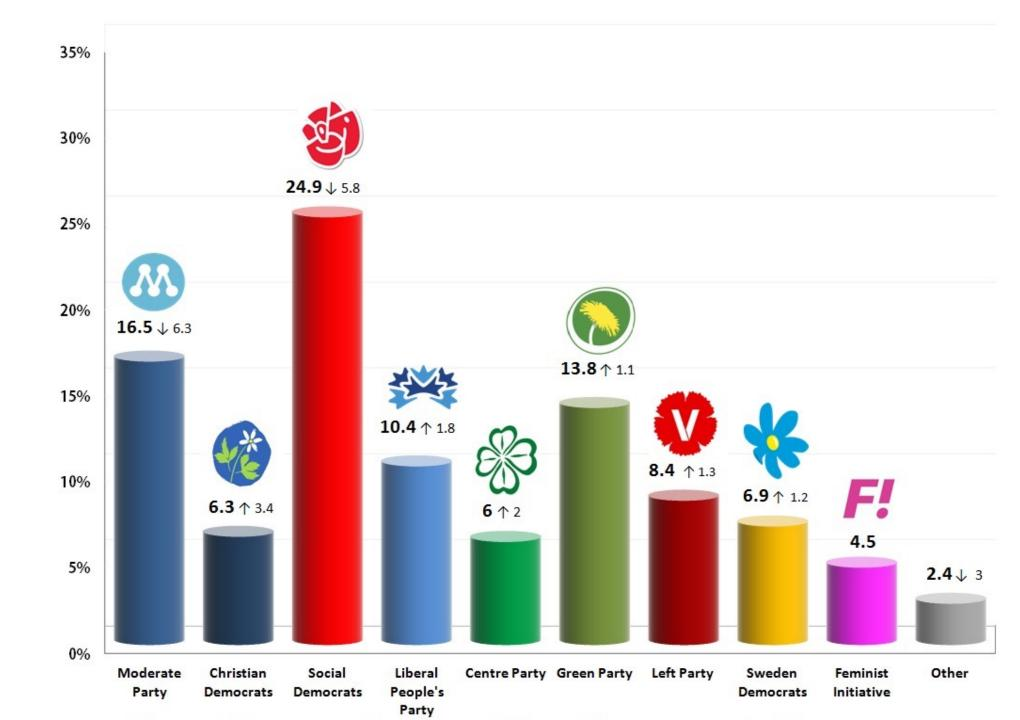






^{*}As per 15 September 2018. The grey slice symbolises other votes, 1.5%. Source: Valmyndigheten









World Value Survey





Sweden

- 16. United Kingdom
- 21. Italy & Netherlands
- 24. France

Bertelsmann Stiftung, 2019





Is Swexit realistic?














Source: SCB






Three decisive factors...



20% undecided voters


Source: Novus



20% undecided voters

Source: Novus

Number of swing voters?



20% undecided voters

Source: Novus

Number of swing voters?



Fractured, polarised political landscape

Source: Sifo

